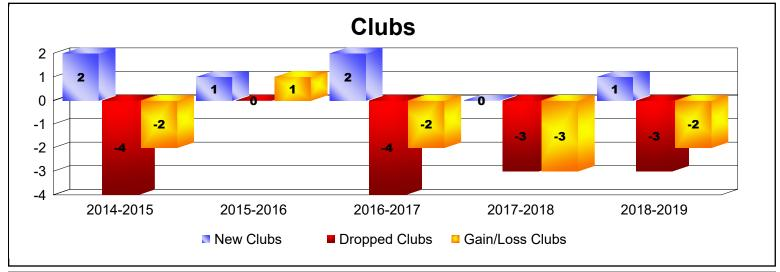
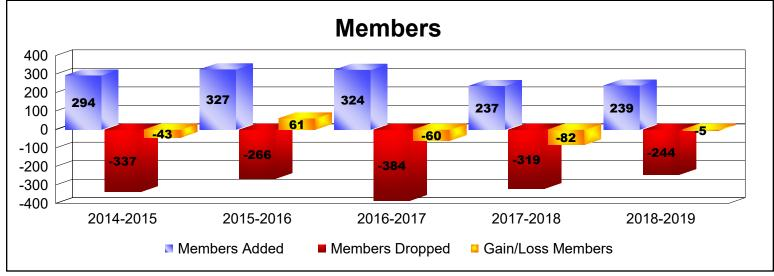
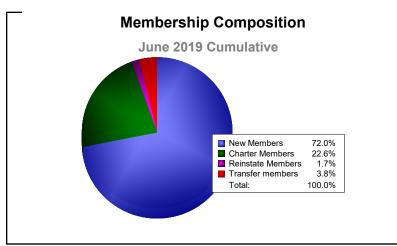
District 2 S1

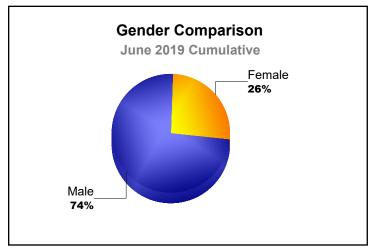
As of June 2019 Cumulative

Year	New Clubs	Dropped Clubs	Gain/ Loss Clubs	New Members	Charter Members	Reinstate Members	Transfer Members	Total Member Added	Total Members Dropped	Gain/ Loss Members
2014-2015	2	-4	-2	201	63	23	7	294	-337	-43
2015-2016	1	0	1	244	59	17	7	327	-266	61
2016-2017	2	-4	-2	216	81	14	13	324	-384	-60
2017-2018	0	-3	-3	193	20	8	16	237	-319	-82
2018-2019	1	-3	-2	172	54	4	9	239	-244	-5
Average	1	-3	-2	205	55	13	10	284	-310	-26









MBR0065 Page 1 of 1 10/23/2019 1:29:16PM